

# **edmentum**<sup>™</sup>



## 4th Grade Worksheet Bundle:

#### **Volume Two**

Printable math, reading, and literacy worksheets from Edmentum Exact Path.





# **Math Activities**

Name:

Convert each customary unit of length.



### Customary Units of Length

Class: \_\_\_

- •1 foot (ft) = 12 inches (in.)
- •1 yard (yd) = 3 feet (ft) or 36 inches (in.)
- •1 mile (mi) = 5,280 feet (ft)



$$5 ft =$$

$$18 \text{ yd} = \underline{\qquad} ft$$

$$5 \text{ mi} = \text{ft}$$

$$30 \text{ yd} = in.$$

$$12 \text{ ft} = in.$$



$$100 \text{ yd} = \underline{\qquad} \text{in.}$$

Answer each question.



How can you find the number of yards in 5 miles?

12 How can you find the number of inches in 5 miles?

## Asteroid Assessment - Answer Key Activity Sheet

Name: Class:

Convert each customary unit of length.



### Customary Units of Length

- •1 foot (ft) = 12 inches (in.)
- •1 yard (yd) = 3 feet (ft) or 36 inches (in.)
- •1 mile (mi) = 5,280 feet (ft)



3 5 mi = 
$$26,400$$
 ft 4 30 yd =  $1,080$  in.

6 ft = 
$$\frac{72}{144}$$
 in. 6 12 ft =  $\frac{144}{112}$  in.

Answer each question.

How can you find the number of yards in 5 miles?

Multiply 5 miles by 5,280 to find the number of feet, 26,400. Divide 26,400 by 3 to find the number of yards, 8,800.

Sample Answer

How can you find the number of inches in 5 miles?

Multiply 5 miles by 5,280 to find the number of feet,

26,400. Multiply 26,400 by 12 to find the number of inches, 316,800.

Granny is trying to figure out how much she spent at the grocery store, but her receipts have been ripped.

Help her match the top and bottom of the receipts by drawing a line between the matching pieces.

Potatoes \$1.49 Cauliflower \$1.19 Milk \$2.28 Yogurts \$2.09

Coffee \$2.47 Bread \$1.15

Total: \$4.37

Total: \$3.62

Total: \$2.68



Match the totals with the change Granny would get from \$10.

Total: \$4.37

Total: \$3.62

Total: \$2.68

Change: \$7.32

Change: \$5.63


Change: \$6.38

# Cosmic Cash - Answer Key Activity Sheet

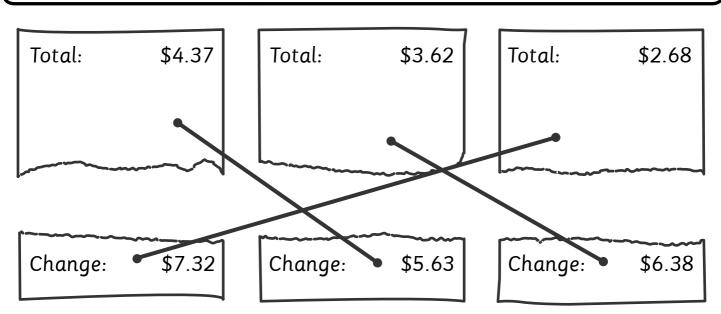
Name: \_\_\_\_\_ Class: \_\_\_\_

Granny is trying to figure out how much she spent at the grocery store, but her receipts have been ripped.

Help her match the top and bottom of the receipts by drawing a line between the matching pieces.



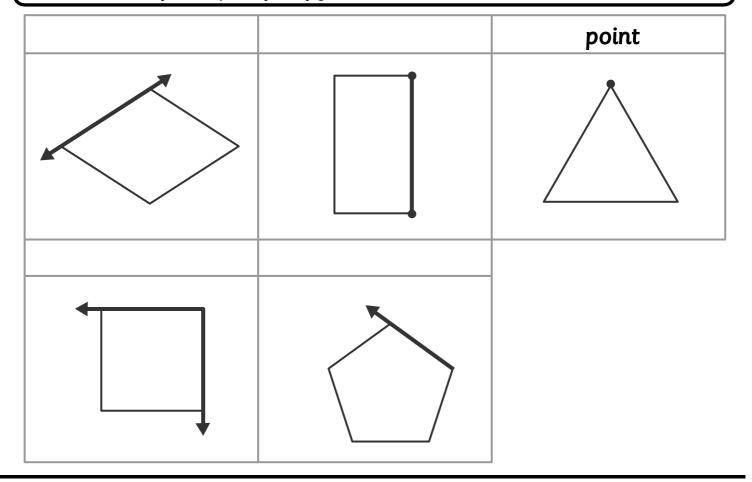
Match the totals with the change Granny would get from \$10.



Draw an example of each of the following.

point	line	line segment
ray	angle	
		5
		Fr.
Mhat is the name for the nart		

What is the name for the part of the figure shown in black?





# Geometry Genius - Answer Key Activity Sheet

Name: \_\_\_\_\_\_ Class: \_\_\_\_\_

Draw an example of each of the following.

point	line	line segment
ray	angle	

What is the name for the part of the figure shown in black?

line	line segment	point
angle	ray	

Add the fractions.

$$\frac{2}{5} + \frac{2}{5} =$$

$$2 \quad \frac{3}{8} + \frac{4}{8} =$$

$$3 \quad \frac{3}{4} + \frac{1}{4} =$$

$$\frac{1}{10} + \frac{6}{10} =$$


$$\mathbf{5} \quad \frac{30}{100} \, + \, \frac{17}{100} \, = \,$$

$$6 \quad \frac{4}{12} + \frac{3}{12} =$$

$$\frac{1}{5} + \frac{2}{5} =$$

$$8 \quad \frac{3}{8} + \frac{2}{8} =$$

$$\frac{1}{8} + \frac{5}{8} =$$



Look at the problem and solution below. Explain what is wrong.

$$\frac{1}{6} + \frac{3}{6} = \frac{4}{12}$$

Name:

## Hot Air - Answer Key

Activity Sheet

\_ Class: .

Add the fractions.

$$2 \quad \frac{3}{8} + \frac{4}{8} = \frac{7}{8}$$

$$3 \quad \frac{3}{4} + \frac{1}{4} = \frac{4}{4}$$

$$\frac{1}{10} + \frac{6}{10} = \frac{7}{10}$$


$$\mathbf{5} \quad \frac{30}{100} + \frac{17}{100} = \frac{47}{100}$$

$$6 \quad \frac{4}{12} + \frac{3}{12} = \frac{7}{12}$$

$$7 \frac{1}{5} + \frac{2}{5} = \frac{3}{5}$$

$$\frac{1}{10} + \frac{2}{10} = \frac{3}{10}$$

$$\frac{1}{8} + \frac{5}{8} = \frac{6}{8}$$



Look at the problem and solution below. Explain what is wrong.

$$\frac{1}{6} + \frac{3}{6} = \frac{4}{12}$$

You should add numerators only.

The denominator should stay the same.

Any fraction can be written as the product of a whole number and a unit fraction. Write each fraction as the product of a whole number and a unit fraction.



$$\frac{7}{12} = 7 \times \frac{1}{12}$$

$$2\frac{1}{2} = \frac{5}{2} = 3 \times \frac{1}{2}$$



 $\begin{array}{c|c}
\hline
\mathbf{0} & 5 \\
\hline
8 & \\
\end{array}$ 

 $\frac{9}{10}$ 

 $\frac{3}{5}$ 

 $\frac{2}{4}$ 

 $\frac{2}{3}$ 

 $\frac{11}{12}$ 

 $\frac{13}{10}$ 

 $\frac{9}{4}$ 

 $\frac{9}{5}$ 

**1** 3 1 8

 $1\frac{3}{4}$ 

 $\mathbf{2}_{2\frac{7}{10}}$ 



## Sandy Segments - Answer Key Activity Sheet

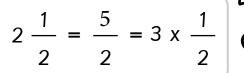
Name:

\_ Class:

Any fraction can be written as the product of a whole number and a unit fraction. Write each fraction as the product of a whole number and a unit fraction.



$$\frac{7}{12} = 7 \times \frac{1}{12}$$





$$\frac{5}{8} = 5 \times \frac{1}{9}$$

$$\frac{9}{10} = 9 \times \frac{1}{10}$$

$$\frac{3}{5} = 3 \times \frac{1}{5}$$

$$\frac{2}{4} = 2 \times \frac{1}{4}$$

$$\frac{2}{3} = 2 \times \frac{1}{3}$$

$$\frac{11}{12} = 11 \times \frac{1}{12}$$

$$\frac{13}{10} = 13 \times \frac{1}{10}$$

$$\frac{9}{4} = 9 \times \frac{1}{4}$$

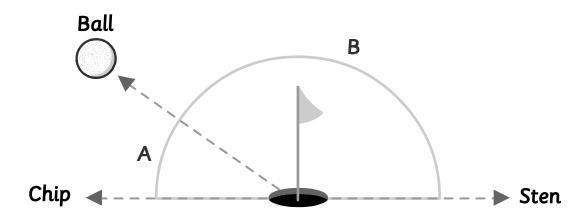
$$\frac{17}{5} = 17 \times \frac{1}{5}$$

$$3\frac{1}{8} = \frac{25}{8} = 25 \times \frac{1}{8}$$

$$1\frac{3}{4} = \frac{7}{4} = 7 \times \frac{1}{4}$$

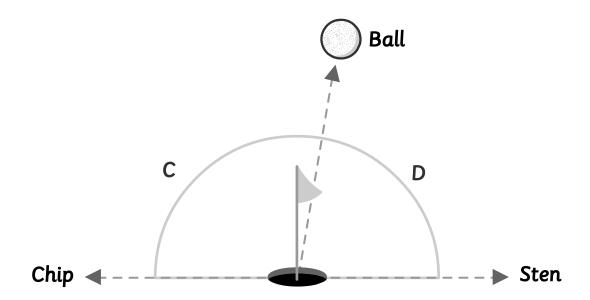
$$2\frac{7}{10} = \frac{27}{10} = 27 \times \frac{1}{10}$$

Sten and Chip are not having much luck with their putting. Help them to find the following angles.




Angle A measures \_\_\_\_\_

Angle B measures \_\_\_\_\_\_.



Angle C measures \_\_\_\_

Angle D measures \_\_\_\_\_

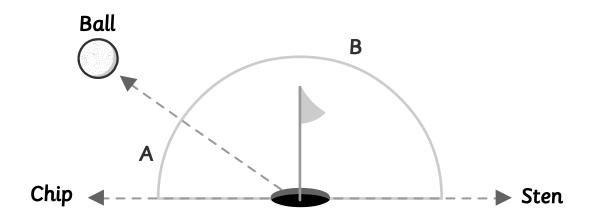




# The Tee Degrees - Answer Key Activity Sheet

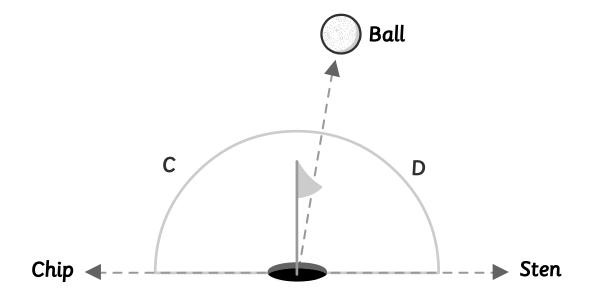
Name: \_\_\_\_\_ Class: \_\_\_\_

Sten and Chip are not having much luck with their putting. Help them to find the following angles.




Angle A measures \_\_**35°**.

Angle B measures 145°.



Angle C measures 100°.

Angle D measures 80°








### Complete the table.

	Start Time	End Time	Elapsed Time
0	7:30 a.m.	9:27 a.m.	
2	1:47 p.m.		3 hours 15 minutes
3		12:35 p.m.	4 hours 13 minutes
4		6:18 p.m.	4 hours 8 minutes
6	8:25 p.m.		2 hour 50 minutes
6	3:14 p.m.		5 hours 28 minutes
7	8:32 a.m.	9:50 p.m.	
8		11:54 a.m.	1 hour 52 minutes
9	11:30 a.m.	4:15 p.m.	
1	12:55 p.m.	2:16 p.m.	
		1	






# Time Keeps on Slipping - Answer Key Activity Sheet

Name: \_\_\_\_\_ Class: \_

### Complete the table.

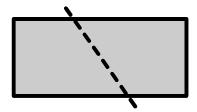
	Start Time	End Time	Start Time
0	7:30 a.m.	9:27 a.m.	1 hour 57 minutes
2	1:47 p.m.	5:02 p.m.	3 hours 15 minutes
3	8:22 a.m.	12:35 p.m.	4 hours 13 minutes
4	2:10 p.m.	6:18 p.m.	4 hours 8 minutes
6	8:25 p.m.	11:15 p.m.	2 hour 50 minutes
6	3:14 p.m.	8:42 p.m.	5 hours 28 minutes
7	8:32 a.m.	9:50 p.m.	13 hours 18 minutes
8	10:02 a.m.	11:54 a.m.	1 hour 52 minutes
9	11:30 a.m.	4:15 p.m.	4 hours 45 minutes
10	12:55 p.m.	2:16 p.m.	1 hour 21 minutes

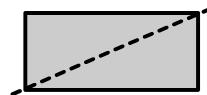




Put a check mark next to the shape with the correct line of symmetry.

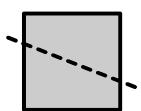


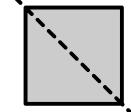


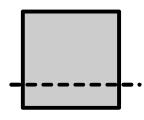




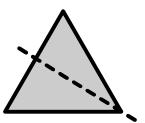


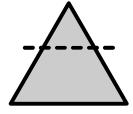






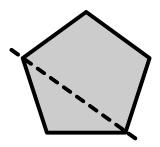





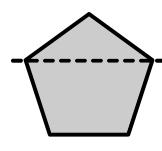




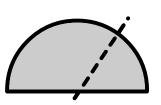


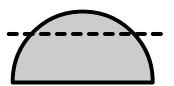


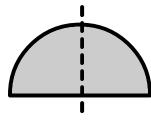




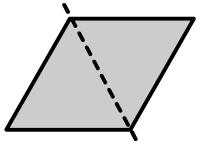
6

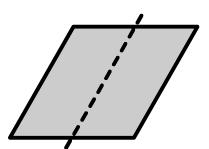


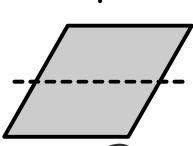




6





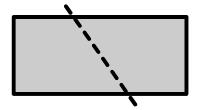


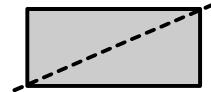
Sten can't remember what line symmetry means.
Write the definition of line symmetry in the space below.

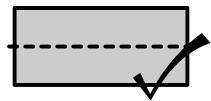


Put a check mark next to the shape with the correct line of symmetry.

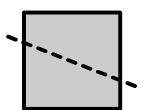




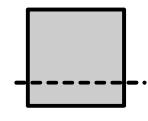




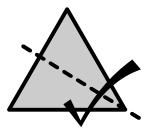


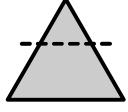


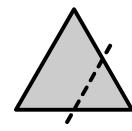




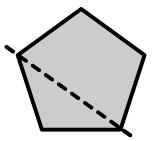
8




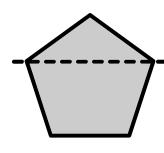




4

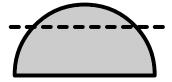


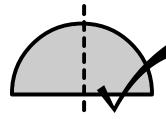




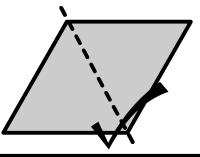
6

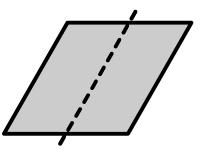


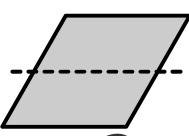




6







Sten can't remember what line symmetry means. Write the definition of line symmetry in the space below.


A shape has line symmetry when one half of it is a mirror image of the other half.



# Reading and Literacy

**EducationCity** 

Name: \_\_\_\_\_ Class:



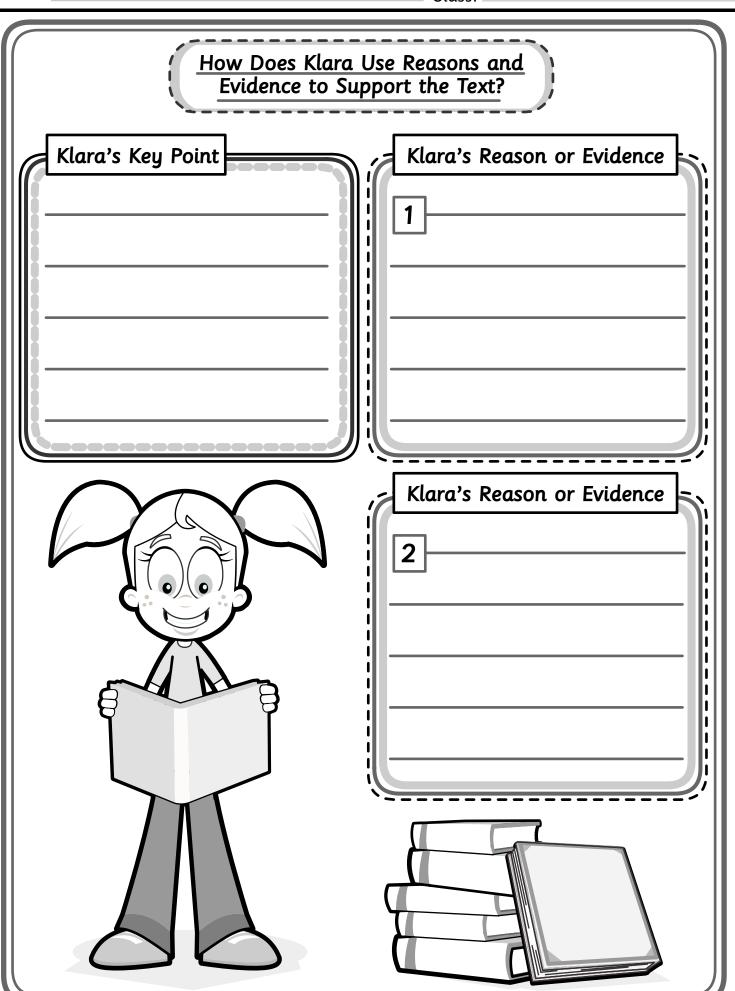
Reading is the best subject at school, because it gives me a chance to get lost in new worlds and learn new things. We read lots of different stories, articles, poems, and drama. I never know where my imagination might take me!

For example, for Black History Month, I learned all about Rosa Parks. We read an article about her that said she was a leader for the civil rights movement. She refused to give up her seat to a white man on a public bus. I didn't know that before I read about her.

Another time, we read a poem called "My Shadow." I learned all about how poets use meter and rhythm. They do this to make their poems sound musical. I started thinking about my own shadow and how it seems to follow me around. It was fun to imagine my shadow as my best friend who is always with me.

There are a lot of subjects at school that I enjoy. Art, science, and math are all fun. But right now reading is my favorite and I don't think that will change for a long time!







## Electrifying Essays - Answer Key Activity Sheet

Name: \_\_\_\_\_ Class:

How Does Klara Use Reasons and Evidence to Support the Text?


Klara's Key Point

Reading is the best

subject at school.


Klara's Reason or Evidence

Klara said that she learns new things, like about Rosa Parks and civil rights movements.



Klara's Reason or Evidence

Klara said that
poems like "My Shadow"
let her imagination run
free. She also learned
about meter and rhythm.





Look at Stig and Rosa's graphic organizer about the school addition.

They made the organizer after they read all their sources.

Think about the two texts you read in the Activity.

Add one detail from the texts to the "For" side and one to the "Against" side.

#### For

- It will make classes smaller so kids can get more attention from the teacher.
- We will save money because we won't have to bus the students to different schools.
- It is cheaper than building a new school.

### **Against**

- It will cost the school district more money.
- Construction will interrupt the learning at the school.
  - It will cover up some existing playground space.

What do you think? Should the school expand the building? Use the details above and your own ideas to write a paragraph for or against the expansion. Name: Class:

Look at Stig and Rosa's graphic organizer about the school addition.

They made the organizer after they read all their sources.

Think about the two texts you read in the Activity.

Add one detail from the texts to the "For" side and one to the "Against" side.

#### For

- It will make classes smaller so kids can get more attention from the teacher.
- We will save money because we won't have to bus the students to different schools.
- It is cheaper than building a new school.
- The district will build new sports fields.

### **Against**

- It will cost the school district more money.
- Construction will interrupt the learning at the school.
- It will cover up some existing playground space.
- The school is already very large.

What do you think? Should the school expand the building? Use the details above and your own ideas to write a paragraph

#### RUBRIC

for or against the expansion.

3 points: Clearly states a position, uses several details to support the position, and has an opening and closing sentence.

2 points: Clearly states a position, uses only one detail to support the position, and has either an opening or closing sentence.

1 point: Fails to sate a position, uses one or no details, and fails to include and opening or closing sentence.

O points: Writing is not on topic or the student fails to complete the assignment.




Cut out the puzzle pieces.

Read the words and look at the pictures.

Put the antonym pairs together to make a puzzle.

There are six puzzles to complete.





# Manu in the Mirror - Answer Key Activity Sheet


Name: \_\_\_\_\_ Class:

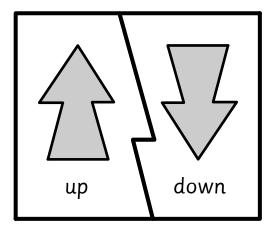
Cut out the puzzle pieces.

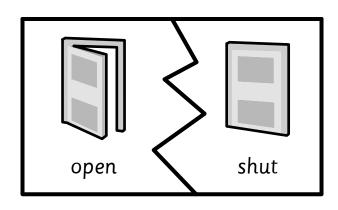
Read the words and look at the pictures.

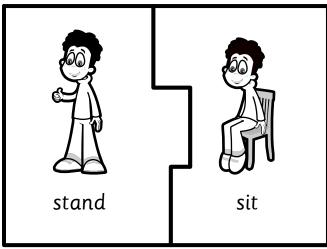
Put the antonym pairs together to make a puzzle.


There are six puzzles to complete.

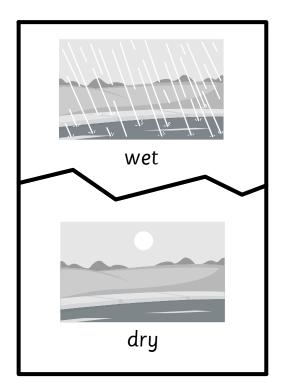












Read each word.

Look at the letter given and think of a synonym that begins with that letter. Write the synonym on the line.


1 mad <u>a</u> 5 start <u>b</u> 9 ill <u>s</u>

2 talk <u>c</u> 6 touch <u>f</u> trash <u>g</u>

**3** laugh **g 7** big **l 1** small **l** 

4 cheerful h 8 throw t 2 cry w

Now search for the synonyms in the puzzle below.





Read each word.


Look at the letter given and think of a synonym that begins with that letter. Write the synonym on the line.

1 mad angry 5 start begin 9 ill sick

2 talk **chat** 6 touch **feel** 10 trash **garbage** 

3 laugh giggle 7 big large 11 small little

4 cheerful happy 8 throw toss cry weep



Name: Class:
--------------

Underline the idiom, proverb, or adage.

- 1 Klara woke up feeling bright-eyed and bushy-tailed.
- 2 For Stig, winning an award was the icing on the cake.
- 3 Chip should keep quiet and let sleeping dogs lie.
- 4 Manu volunteered to help because actions speak louder than words.
- **5** Emma was on pins and needles waiting to hear if she won the election.
- 6 Mr. Card always bends over backwards to help his students.

Choose one of the idioms, proverbs, or adages from above and write its meaning in your own words.

Done





Name: Class:	
--------------	--

Underline the idiom, proverb, or adage.

- 1 Klara woke up feeling bright-eyed and bushy-tailed.
- 2 For Stig, winning an award was the icing on the cake.
- 3 Chip should keep quiet and let sleeping dogs lie.
- 4 Manu volunteered to help because actions speak louder than words.
- **5** Emma was <u>on pins and needles</u> waiting to hear if she won the election.
- 6 Mr. Card always bends over backwards to help his students.

Choose one of the idioms, proverbs, or adages from above and write its meaning in your own words.

### Accept all reasonable responses





Name:	Class:
-------	--------

Complete the chart to compare and contrast first-person and third-person point of view.

	First-Person Point of View	Third-Person Point of View
Who tells the story?		
What are clue words to look for?		
Write the beginning of a	story told from first-person point	of view.
Write the beginning of th	ne same story from third-person po	oint of view.





Name: Class:
--------------

Complete the chart to compare and contrast first-person and third-person point of view.

	First-Person Point of View	Third-Person Point of View
Who tells the story?	a character	a narrator
What are clue words to look for?	I, me, mine, ours	they, them, he, she

Write the beginning of a story told from first-person point of view.

It was a cold, brisk morning as I rode my bike down the street. I saw a leaf flutter to the ground and suddenly something hit me on the helmet. It was a nut. Why would a nut fall on my head?

Accept all reasonable responses Suggested answers

Write the beginning of the same story from third-person point of view.

It was a cold, brisk morning as Stig rode his bike down the street. He saw a leaf flutter to the ground and suddenly something hit him on the helmet. It was a nut. "Why would a nut fall on my head?" he wondered.

Accept all reasonable responses Suggested answers



Create words by connecting all the Greek or Latin prefix to all of the base words.

<u>Prefix</u>

bi

tele

trans

circum

auto

fer


graph

navigate

sect

vision











Use the words you made to solve these riddles.

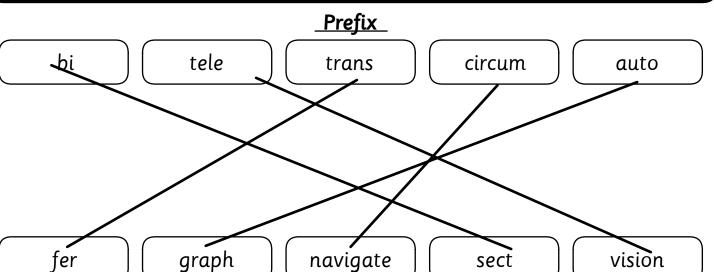
- 1 You might ask a famous person to write this :
- 2 You might do this to a piece of cake :
- 3 You do this when you change schools:
- You may watch this after school :
- **5** You do this when you see a blocked road :





## Weepers Creepers - Answer Key Activity Sheet

Name: \_\_\_\_\_\_ Class: \_\_\_\_\_

Create words by connecting all the Greek or Latin prefix to all of the base words.







Use the words you made to solve these riddles.

1 You might ask a famous person to write this :

### autograph

2 You might do this to a piece of cake :

#### bisect

3 You do this when you change schools:

### transfer

4 You may watch this after school :

#### television

**5** You do this when you see a blocked road :

### circumnavigate